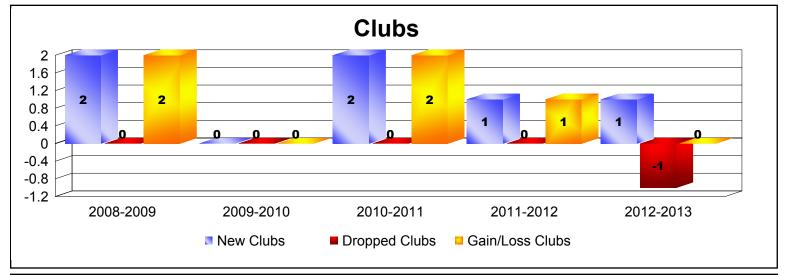
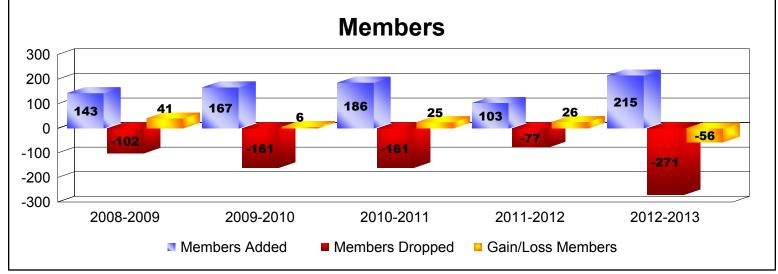
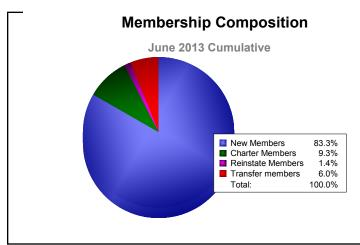
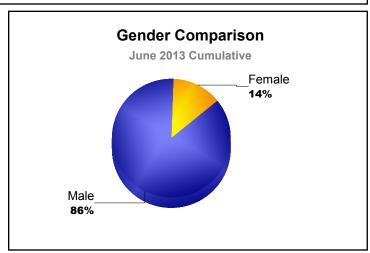
District 110AN As of June 2013 Cumulative

Year	New Clubs	Dropped Clubs	Gain/ Loss Clubs	New Members	Charter Members	Reinstate Members	Transfer Members	Total Member Added	Total Members Dropped	Gain/ Loss Members
2008-2009	2	0	2	99	41	1	2	143	-102	41
2009-2010	0	0	0	155	2	3	7	167	-161	6
2010-2011	2	0	2	138	42	3	3	186	-161	25
2011-2012	1	0	1	79	20	1	3	103	-77	26
2012-2013	1	-1	0	179	20	3	13	215	-271	-56
Average	1	0	1	130	25	2	6	163	-154	8









MBR0065 Page 1 of 1 9/12/2013 11:17:15AM